





5.5W LED Down Light & Spotlight XC110, XC140 & XC190

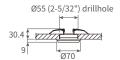
- Power consumption: 9 Vdc 0.45A constant current
- Ideal illumination height: 1.5 ~ 2 meters
- White lighting fixture, solid aluminium
- Drillhole: Ø55mm (Ø2-5/32"), recessed mounting
- \bullet Complete with LED driver 100 \sim 240 Vac 50 / 60 Hz

| Illustration | Model |
|--------------|-------|
| Ittustration | Model |

XC110 WT XC110 5.5W LED Down Light

• Diffused

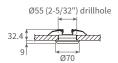




| XC110WT-WW | warm white |
|------------|---------------|
| XC110WT-NW | neutral white |
| XC110WT-CW | cool white |

XC140WT



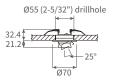


• 40° spot, non-swivel

| XC140WT-WW | warm white |
|------------|---------------|
| XC140WT-NW | neutral white |
| XC140WT-CW | cool white |

XC190WT





XC190 5.5W LED Swivel Spotlight

• 24° spot, 25° tilt & 360° swivel

| XC190WT-WW | warm white |
|------------|---------------|
| XC190WT-NW | neutral white |
| XC190WT-CW | cool white |